

# ACOMS 4.5 온라인 논문투고시스템 가입 절차

1. 한국간호교육학회 홈페이지(<http://www.kasne.or.kr/>)에 접속하여 오른쪽 하단의 온라인 논문투고(ACOMS 4.5) 배너를 클릭합니다.  
또는 아래의 온라인 논문투고시스템 주소로 바로 접속합니다.

<http://203.250.218.21/journal/intro.do?page=logo&journalSeq=J000088>

HOME | CONTACT US

한국간호교육학회

학회정보 회원안내 학회활동 교수법워크숍 한국간호교육학회지 공지사항 게시판 관련사이트

THE KOREAN ACADEMIC SOCIETY OF NURSING EDUCATION

2019년 한국간호교육학회 춘계 학술대회  
IT 기반 간호교육의 미래전략

공지사항

- [경축] 2019학년도 KCI 우수동재학술지 선정
- ACOMS 시스템 전환 및 데이터 이전 안내
- 한국간호교육학회지 논문투고규정 개정 안내
- 2019년도 하계 교수법 학술워크숍 개최 안내
- 2019년도 하계 교수법상연수과정 안내

19-11-01  
19-10-22  
19-08-22  
19-07-18  
19-05-27

Banner

Copy Killer 논문표절검사

한국간호교육학회 연구윤리규정

온라인 논문투고 (ACOMS 4.5)  
(2019년 11월 OPEN)

자료실

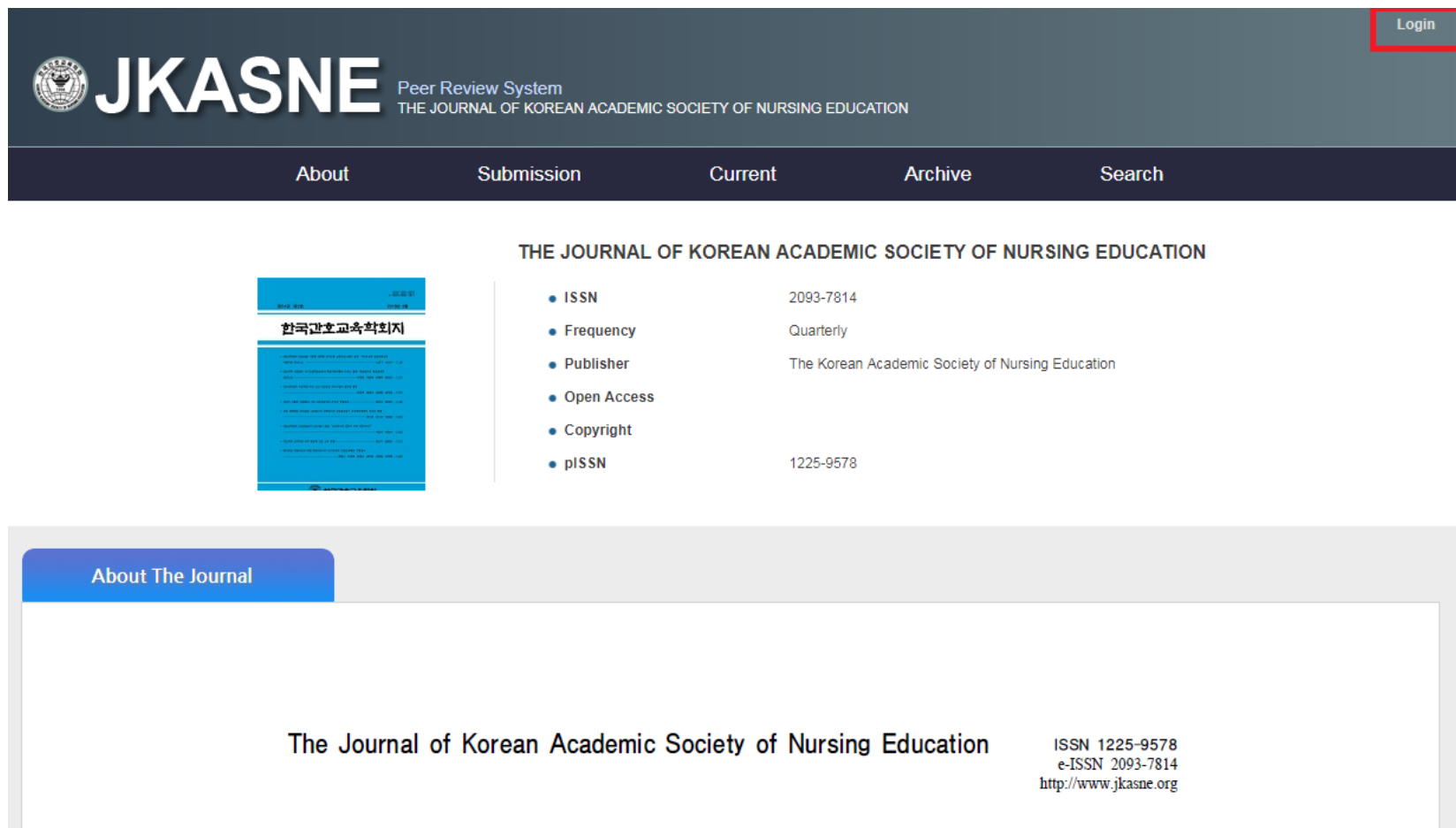
- 2019년 대한의료커뮤니케이션학회 춘계학술대회 개최 ...
- 2019년 한국아동간호학회 CHNR편집심사위원 워크숍, ...
- 한국중환자간호학회 학술세미나 개최안내
- 대한중환자간호학회 추계 보수교육 안내
- 2019년 서울대학교 간호과학연구소 국내학술대회 사전...

19-11-01  
19-11-01  
19-10-01  
19-09-16  
19-09-16

cross check  
학술지 영문홈페이지  
The Journal of Korean Academic Society of Nursing Education


# ACOMS 4.5 온라인 논문투고시스템 가입 절차

2. 온라인 논문투고시스템 첫 화면 우측 상단의 **[로그인]**을 클릭합니다.

**JKASNE**  
Peer Review System  
THE JOURNAL OF KOREAN ACADEMIC SOCIETY OF NURSING EDUCATION

Login

AboutSubmissionCurrentArchiveSearch



한국간호교육학회지

THE JOURNAL OF KOREAN ACADEMIC SOCIETY OF NURSING EDUCATION

- ISSN 2093-7814
- Frequency Quarterly
- Publisher The Korean Academic Society of Nursing Education
- Open Access
- Copyright
- pISSN 1225-9578

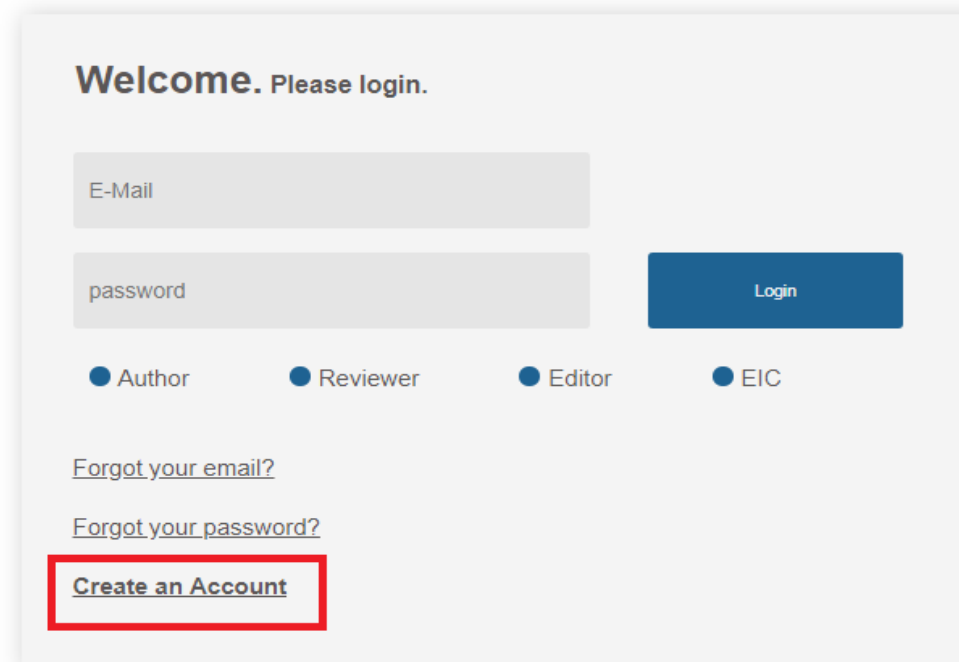
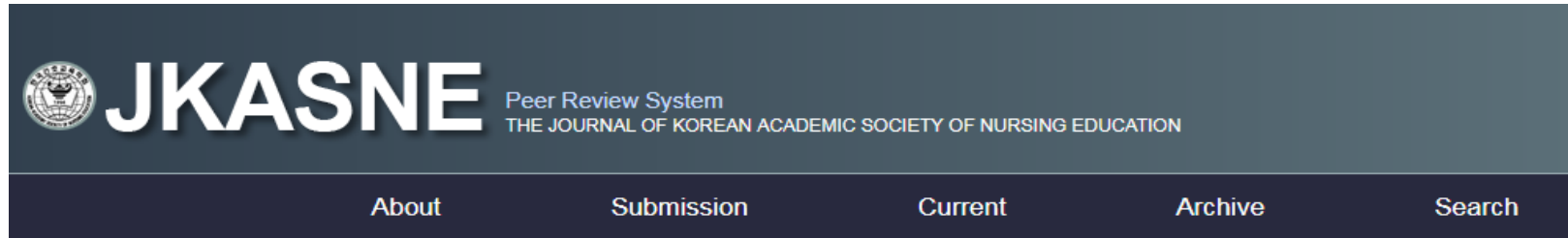
About The Journal

The Journal of Korean Academic Society of Nursing Education

ISSN 1225-9578  
e-ISSN 2093-7814  
<http://www.jkasne.org>

3. 신규회원은 사용자 계정 생성을 위해 [**Create an Account**]를 클릭합니다.

- ACOMS 4.0 이하 기가입회원은 기존 계정으로 로그인 가능합니다.

The image shows a login and registration form. At the top, it says 'Welcome. Please login.' Below this are two input fields: 'E-Mail' and 'password'. To the right of the 'password' field is a blue 'Login' button. Below the input fields are four radio buttons with labels: 'Author', 'Reviewer', 'Editor', and 'EIC'. Below the radio buttons are two links: 'Forgot your email?' and 'Forgot your password?'. At the bottom, there is a link 'Create an Account' which is highlighted with a red rectangular border.

#### 4. [E-mail 중복검사] 및 [동의] 절차 후 [Next]를 클릭합니다.

※ 하단의 빈칸은 우측 상단의 '개인정보 처리방침 자세히보기'를 참고 부탁드립니다.

The screenshot shows the registration process on the JKASNE website. The header includes the JKASNE logo and navigation links: About, Submission, Current, Archive, and Search. The main content area is titled 'Create an Account : Before Creating an Account'. It features a 'Duplicate E-mail Check' section with an email input field and a 'Check' button. Below this is a 'Guidance on the collection and use personal information' section with a 'TEST' link. The 'Terms of Service' section includes a checkbox for 'I Agree'. The 'Privacy Policy' section also includes a checkbox for 'I Agree'. The 'Other Privacy Policy' section includes a checkbox for 'I Agree'. The '제3자 개인정보 제공동의' (Third-party personal information provision consent) section includes a checkbox for 'I Agree'. At the bottom, there are 'Cancel' and 'Next' buttons.

JKASNE Post Review System  
THE JOURNAL OF KOREAN ACADEMIC SOCIETY OF NURSING EDUCATION

About Submission Current Archive Search

Create an Account : Before Creating an Account

Duplicate E-mail Check

Email

Language

Guidance on the collection and use personal information

TEST

☐ I Agree

Terms of Service

☐ I Agree

Privacy Policy

☐ I Agree

Other Privacy Policy

☐ I Agree

제3자 개인정보 제공동의


☐ I Agree

## 5. [Step 1]

- 개인정보 등록 후 [Next] 클릭
- 정보 입력사항: 비밀번호, 직함, 성함, 성별, 연락처, 소속, 주소 등

### ▶ 비밀번호의 경우:

대문자, 소문자, 숫자, 특수 문자 조합  
(9 ~ 20자리), (사용불가: ?, \*, ~, -, \_ /)

**JKASNE** Peer Review System  
THE JOURNAL OF KOREAN ACADEMIC SOCIETY OF NURSING EDUCATION

AboutSubmissionCurrentArchiveSearch

Create an Account : Step 1. Make Profile

Step 1.  
Make Profile

Step 2.  
Confirmation

E-mail (ID)

Password

Password

비밀번호 입력:  
대문자, 소문자, 숫자, 특수문자 조합 9~20자리  
※ 사용불가: ?, \*, ~, -, \_ /

Confirmation

※Use a mixture of uppercase, lowercase, numbers and special characters (except '?', '\*', '~', '-', '\_', '/') in your password (9~20 characters).

Name ORCID

SearchRegister

\* Title 직함

\* First Name 성함

Middle Name

\* Last Name

Gender

☐ Male ☐ Female

Phone Numbers

Telephone

Mobile Phone

FAX

Addresses

\* Affiliation 소속

Department/School

Position

\* Country 국가

Postal Code

State/Province/Prefecture

\* City/County/Borough 시/군/자치구

Street Address/Post Box

Secondary Address ☐ unfold

14세 미만 부모님 동의서 제출 (Applied to Korean only)

☒ 14세 이상 ☐ 14세 미만


파일 선택

선택된 파일 없음

[부모님동의서 양식 다운로드](#)

Next

6. [Step 2] 입력 사항 확인 후 [Submit]을 클릭하면 계정 생성이 완료됩니다.

**JKASNE**  
Peer Review System  
THE JOURNAL OF KOREAN ACADEMIC SOCIETY OF NURSING EDUCATION

AboutSubmissionCurrentArchiveSearch

Create an Account : Step 2. Confirmation

Step 1.  
Make Profile

▶

Step 2.  
Confirmation

### Step 1. Make Profile

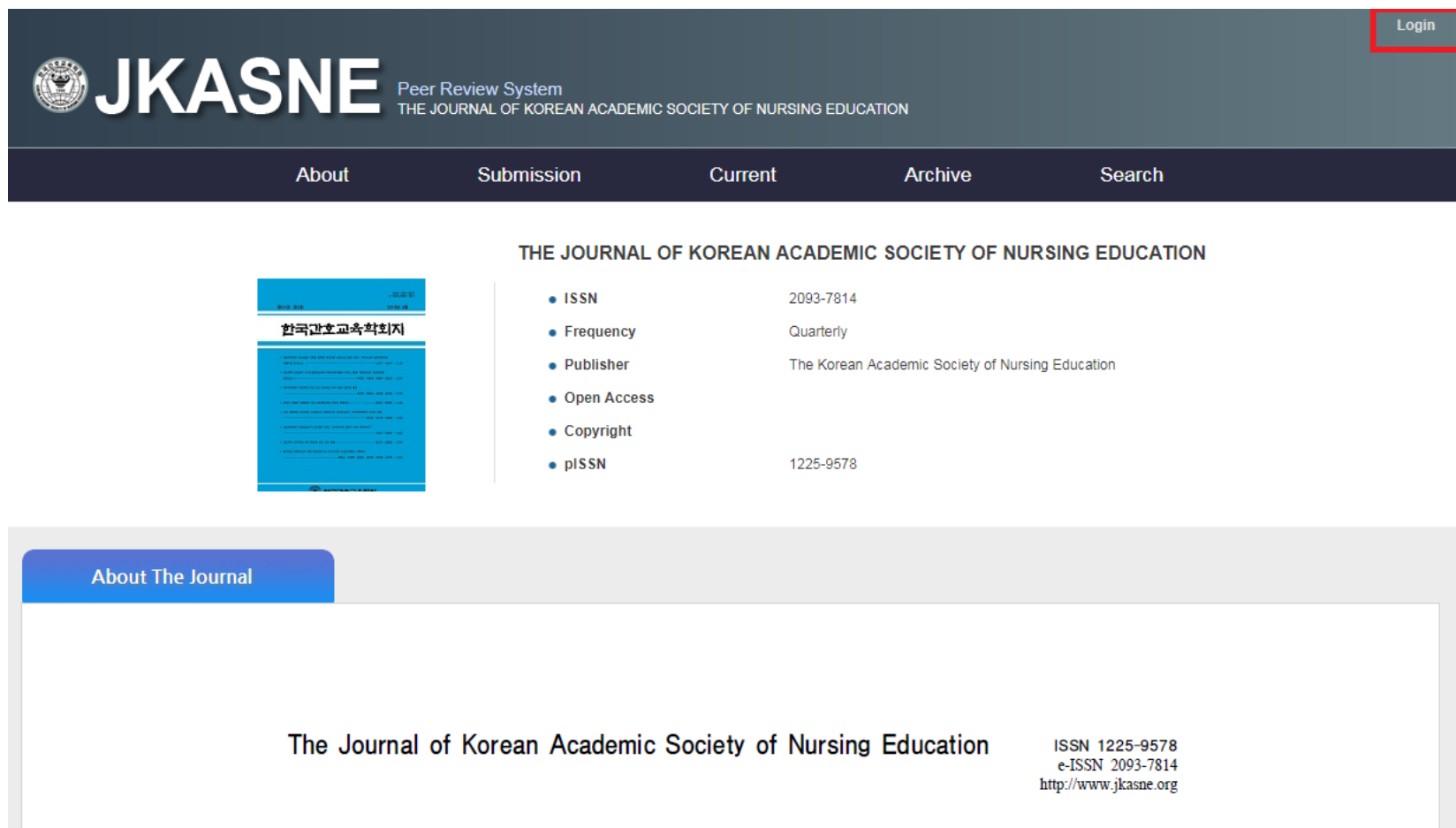
* E-mail	* Title	* First Name
Middle Name	* Last Name	Gender
Primary Address		
Telephone	Mobile Phone	FAX

Previous

Submit

# ACOMS 4.5 온라인 논문투고시스템 투고 절차

1. 온라인 논문투고시스템 첫 화면 우측 상단의 **[로그인]**을 클릭합니다.



The screenshot displays the homepage of the Journal of Korean Academic Society of Nursing Education (JKASNE). The header features the JKASNE logo and name, with a 'Login' button highlighted in a red box in the top right corner. Below the header is a navigation bar with links for 'About', 'Submission', 'Current', 'Archive', and 'Search'. The main content area includes a thumbnail of the journal cover, the title 'THE JOURNAL OF KOREAN ACADEMIC SOCIETY OF NURSING EDUCATION', and a list of journal details: ISSN (2093-7814), Frequency (Quarterly), Publisher (The Korean Academic Society of Nursing Education), Open Access, Copyright, and pISSN (1225-9578). A blue button labeled 'About The Journal' is visible on the left. At the bottom, the journal's name is repeated along with its ISSN, e-ISSN, and website URL.

**JKASNE** Peer Review System  
THE JOURNAL OF KOREAN ACADEMIC SOCIETY OF NURSING EDUCATION

About Submission Current Archive Search

THE JOURNAL OF KOREAN ACADEMIC SOCIETY OF NURSING EDUCATION

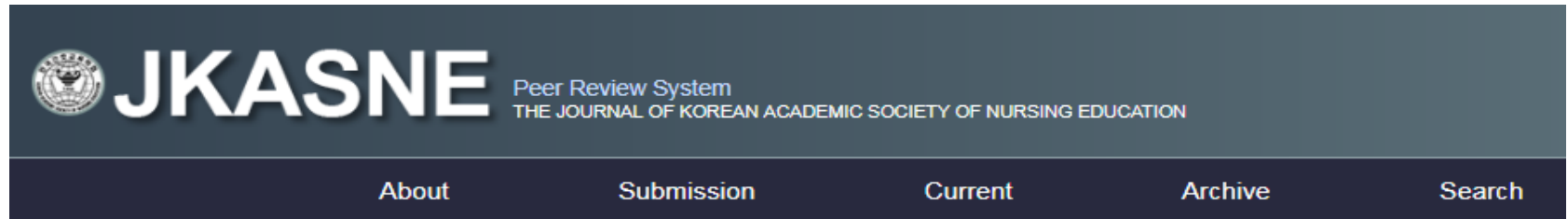
- ISSN 2093-7814
- Frequency Quarterly
- Publisher The Korean Academic Society of Nursing Education
- Open Access
- Copyright
- pISSN 1225-9578

About The Journal

The Journal of Korean Academic Society of Nursing Education

ISSN 1225-9578  
e-ISSN 2093-7814  
<http://www.jkasne.org>

2. [로그인] 화면에서 **이메일 계정과 비밀번호** 입력, **[Author]에 체크**한 후 **로그인** 버튼을 클릭합니다.



**Welcome.** Please login.

E-Mail **입력**

password **입력**

☒ Author    ☐ Reviewer    ☐ Editor    ☐ EIC

[Forgot your email?](#)

[Forgot your password?](#)

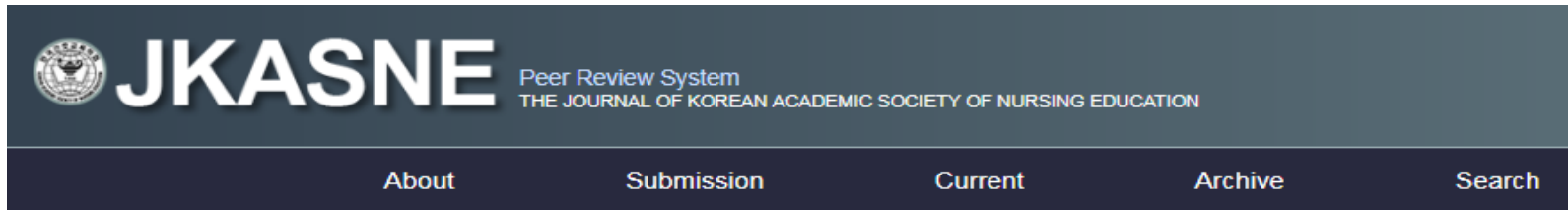
[Create an Account](#)

**Login**



### 3. Author's Main Menu의 [Submission for Peer-Review] 하위메뉴에서

- **신규논문** 투고는 첫 번째 [**New Submission**]을 클릭합니다.
- **재심사**의 경우는 두 번째 [**Revised Submission**]을 클릭합니다.
- **최종논문** 제출은 세 번째 [**Final Submission**]을 클릭합니다.



#### Author's Main Menu


##### Submission for Peer-Review

New Submission  
Revised Submission(0)  
Final Submission(0)  
Incomplete Submission(0)  
Submission Sent Back to Author(0)  
View Status(0)

##### My History

Submission with Final Disposition(0)  
Submission as Co-author(0)

#### 4. [Step 1]부터 [Step 6]의 순서대로 입력을 진행합니다.

**JKASNE** Peer Review System  
THE JOURNAL OF KOREAN ACADEMIC SOCIETY OF NURSING EDUCATION

AboutSubmissionCurrentArchiveSearch

Step 1. Title, Abstract & Keyword

Step 1.  
Title, Abstract & Keyword

▶

Step 2.  
Author

▶

Step 3.  
Files List

▶

Step 4.  
Article Type & Areas

▶

Step 5.  
Additional Information

▶

Step 6.  
Confirmation

\* Title


\* Abstract (200 word limit)

\* Keyword

Special characterAdd

SaveNext

5. [Step 1]: 제목(국문), 영문초록(200자 이내), 주요어(MeSH용어)를 입력하신 후 [Next]를 클릭합니다.

 **JKASNE** Peer Review System  
THE JOURNAL OF KOREAN ACADEMIC SOCIETY OF NURSING EDUCATION

AboutSubmissionCurrentArchiveSearch

Step 1. Title, Abstract & Keyword

Step 1.  
Title, Abstract &  
Keyword

▶

Step 2.  
Author

▶

Step 3.  
Files List

▶

Step 4.  
Article Type &  
Areas

▶

Step 5.  
Additional  
Information

▶

Step 6.  
Confirmation

\* Title

\* Abstract (200 word limit)

\* Keyword

Special character

Add

Save

Next

## 6. [Step 2]:

- 논문의 저자순서대로

모든 저자의 정보를 입력합니다.

### 1) 각각의 저자 정보 입력 후

중앙의 'Add New Author' 클릭

### 2) 교신저자의 경우에는 좌측의

'Corresponding author' 클릭 후

중앙의 'Add New Author' 클릭

### 3) 하단의 [Save★]버튼을 누르신 후

[Next]를 클릭합니다.

The screenshot displays the JKASNE submission system interface. At the top, the header includes the JKASNE logo and the text "Peer Review System THE JOURNAL OF KOREAN ACADEMIC SOCIETY OF NURSING EDUCATION". Below the header, a navigation bar contains links for "About", "Submission", "Current", "Archive", and "Search".

The main content area is titled "Step 2. Author" and features a progress bar with six steps: "Step 1. Title, Abstract & Keyword", "Step 2. Author" (highlighted with a red box), "Step 3. Files List", "Step 4. Article Type & Areas", "Step 5. Additional Information", and "Step 6. Confirmation".

Below the progress bar, there is an "Author List" table with columns: "Order", "Name", "E-mail", "Affiliation", "Order Change", and "Action". The table contains one row with the number "1" in the "Order" column and an "Edit" button in the "Action" column.

Below the table, there are three radio buttons: "Submitter", "Corresponding author", and "KISTI-ACOMS User". The "Corresponding author" option is selected and highlighted with a red box. To the right of these buttons is a green "Add New Author" button, which is also highlighted with a red box and a red arrow pointing to it.

Below the "Add New Author" button, there is a form with several fields. The "Corresponding author" checkbox is checked and highlighted with a red box. The "Name" section includes fields for "Title", "First Name", "Middle Name", and "Surname", all of which are highlighted with a red box. The "Affiliation" section includes a field for "Affiliation name" and a field for "Department/School", both highlighted with a red box. The "Address" section includes fields for "Country" (set to "Republic of Korea"), "Postal Code", "State/Province/Prefecture", "City/County/Borough", and "Street Address/Post Box", all highlighted with a red box. The "Contact Information" section includes a field for "E-mail" (highlighted with a red box), a field for "ORCID", and a "Search" button. At the bottom, there are fields for "Phone Number (Office)", "Phone Number (Mobile)", and "Fax", all highlighted with a red box. A red star icon is placed over the "Save" button, which is also highlighted with a red box. To the right of the "Save" button is a "Next" button.

## 7. [Step 3]: 논문 투고 시 필요한 3가지 파일을 업로드합니다.

- 1) [\*Category]-[Manuscript] 선택-[파일선택★] 후 중앙의 [Add File★] 클릭-논문 파일 업로드
  - 2) [\*Category]-[Coverletter] 선택-[파일선택★] 후 중앙의 [Add File★] 클릭-겉표지 파일 업로드
  - 3) [\*Category]-[Supplemental Materials] 선택-[파일선택★] 후 [Add File★] 클릭-자가점검사항 업로드
- ※ 논문 심사료 입금은 홈페이지의 투고절차 공지글 확인 부탁드립니다.

### Step 3. Files List

Step 1.  
Title, Abstract &  
Keyword

Step 2.  
Author

Step 3.  
Files List

Step 4.  
Article Type &  
Areas

Step 5.  
Additional  
Information

Step 6.  
Confirmation

---

Files List

\* Coverletter

No	File Name	Description	Action
1	<a href="#">겉표지 파일.hwp</a>		Del

\* Manuscript

No	File Name	Description	Action
1	<a href="#">논문 파일.hwp</a>		Del

Supplemental Materials

No	File Name	Description	Action
1	<a href="#">자가점검사항.hwp</a>		Del

Add File★

---

Add File

\* Category

File(Select a file if you want to replace it)


Manuscript▼

파일 선택 선택된 파일 없음

Description★

Previous Save★ Next

8. [Step 4]: 해당되는 분야를 클릭하신 후 [Save]-[Next]를 클릭합니다.

**JKASNE**  
Peer Review System  
THE JOURNAL OF KOREAN ACADEMIC SOCIETY OF NURSING EDUCATION

AboutSubmissionCurrentArchiveSearch

### Step 4. Article Type & AreasSelect

Step 1.  
Title, Abstract &  
Keyword

Step 2.  
Author

Step 3.  
Files List

Step 4.  
Article Type &  
Areas

Step 5.  
Additional  
Information

Step 6.  
Confirmation

\* Article Type

research paper

\* Areas

nursing

일반

☐ 증설

☐ 양적 연구

☐ 질적 연구

기타

☐ 개념분석

☐ 메타분석


☐ Q방법론적 연구

Previous

Save

Next

9. **[Step 5]**: 체크리스트의 내용을 모두 확인하신 후 **체크표시**합니다.  
하단의 **[Save]**버튼을 누르신 후 **[Next]**를 클릭합니다.

 **JKASNE** Peer Review System  
THE JOURNAL OF KOREAN ACADEMIC SOCIETY OF NURSING EDUCATION

AboutSubmissionCurrentArchiveSearch

Step 5. Additional Information Input

Step 1.  
Title, Abstract &  
Keyword

▶

Step 2.  
Author

▶

Step 3.  
Files List

▶

Step 4.  
Article Type &  
Areas

▶

Step 5.  
Additional  
Information

▶

Step 6.  
Confirmation

\* Checklist

☐ Every author is a regular member of the Society of ACOMS.

☐ This manuscript has never been submitted to or published in other journals.

☐ All citation references are correct and meet the submission rule.

☐ All artworks are uploaded.

Previous

Save

Next

- Step1-6까지 모든 사항 확인 후  
[Submit]을 클릭하여 **투고 완료**합니다.

# JKASNE

Peer Review System  
THE JOURNAL OF KOREAN ACADEMIC SOCIETY OF NURSING EDUCATION

About
Submission
Current
Archive
Search

## Step 6. Confirmation

**Step 1.**  
Title, Abstract & Keyword

**Step 2.**  
Author

**Step 3.**  
Files List

**Step 4.**  
Article Type & Areas

**Step 5.**  
Additional Information

**Step 6.**  
Confirmation

**Step 1.**

**Title, Abstract & Keyword**

Title

Abstract

Keywords

**Step 2.**

**Author**

Order	Name	Email	Affiliation
1			

**Step 3.**

**Files List**

Category	File Name	Description	Last Modified
Coverletter	COVER LETTER.hwp		
Manuscript	논문 파일.hwp		
Supplemental Materials	자가검열사할.hwp		

**Step 4.**

**Article Type & Areas**

Manuscript Type

research paper

Areas

영역 연구

**Step 5.**

**Additional Information**

Checklist

Every author is a regular member of the Society of ACOMS.
(Checked)

This manuscript has never been submitted to or published in other journals.
(Checked)

All citation references are correct and meet the submission rule.
(Checked)

All artworks are uploaded.
(Checked)

Previous

Submit

★